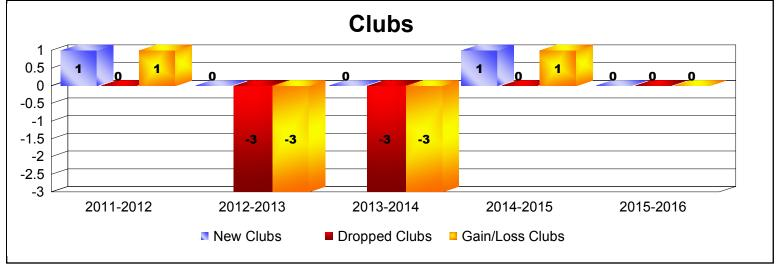
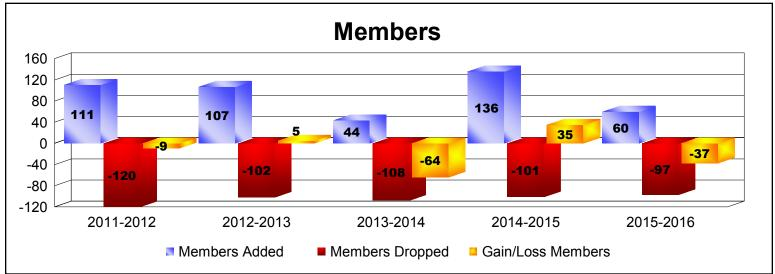
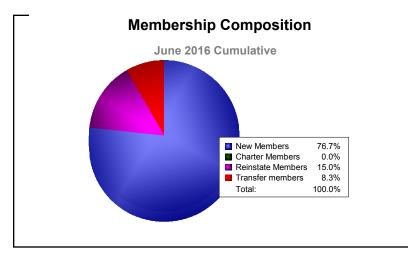
District T 2

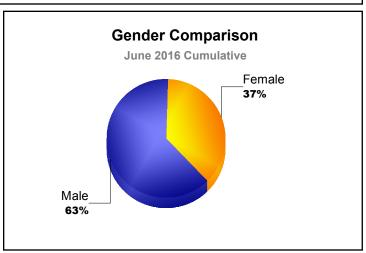
As of June 2016 Cumulative

Year	New Clubs	Dropped Clubs	Gain/ Loss Clubs	New Members	Charter Members	Reinstate Members	Transfer Members	Total Member Added	Total Members Dropped	Gain/ Loss Members
2011-2012	1	0	1	70	23	9	9	111	-120	-9
2012-2013	0	-3	-3	90	2	8	7	107	-102	5
2013-2014	0	-3	-3	38	0	2	4	44	-108	-64
2014-2015	1	0	1	96	23	15	2	136	-101	35
2015-2016	0	0	0	46	0	9	5	60	-97	-37
Average	0	-1	-1	68	10	9	5	92	-106	-14









MBR0065 Page 1 of 1 9/15/2016 10:46:47AM